T Have Who Has:

How to Play:

I Have, Who Has" is a simple and engaging group activity that reinforces listening skills and content knowledge.

The game involves a set of cards, each containing a question or statement related to the topic of study. Here's a brief overview of how to play the game:

Distribution of Cards:

Distribute the cards to all the participants in the group. If there are extra cards, some participants may receive more than one.

Starting the Game:

Choose a student to start the game. This student reads aloud the content on their card. For example, if the card says, "I have 'cat.' Who has 'hat'?"

Continuation:

The student who has the card with the correct answer, in this case, "hat," then responds, "I have 'hat.' Who has 'pen'?"

Sequential Play:

The game continues in a sequence as students listen for their card's content and respond with the content on their card. It creates a loop, and the goal is to complete the loop by having every student participate.

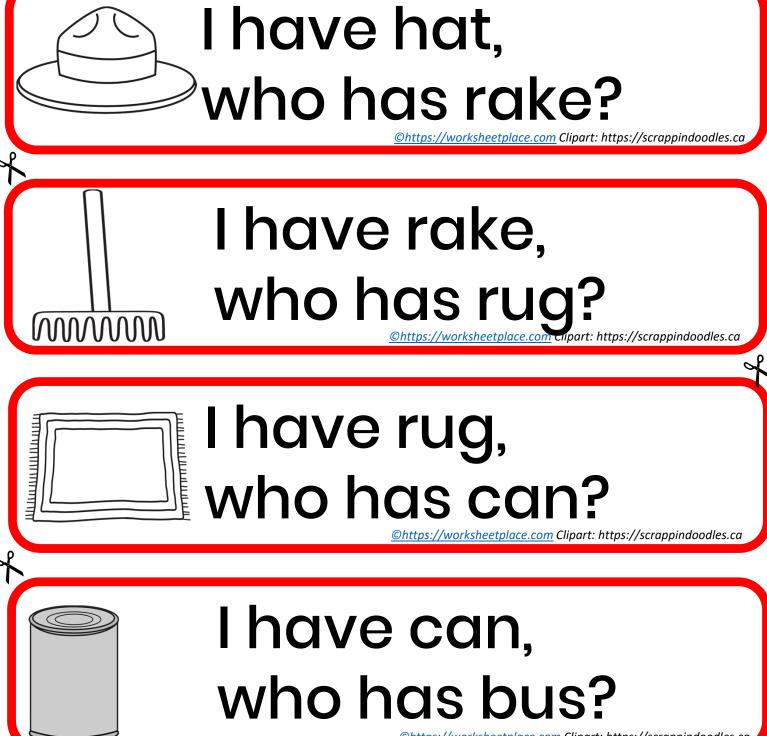
Closure:

The game concludes when the last student in the sequence responds with their card's content. This student might say, "I have 'bug.' That's the end!"


Reflect and Discuss:

After the game, you can take a moment to discuss the words, reinforce learning objectives, or ask students about their experience playing the game.





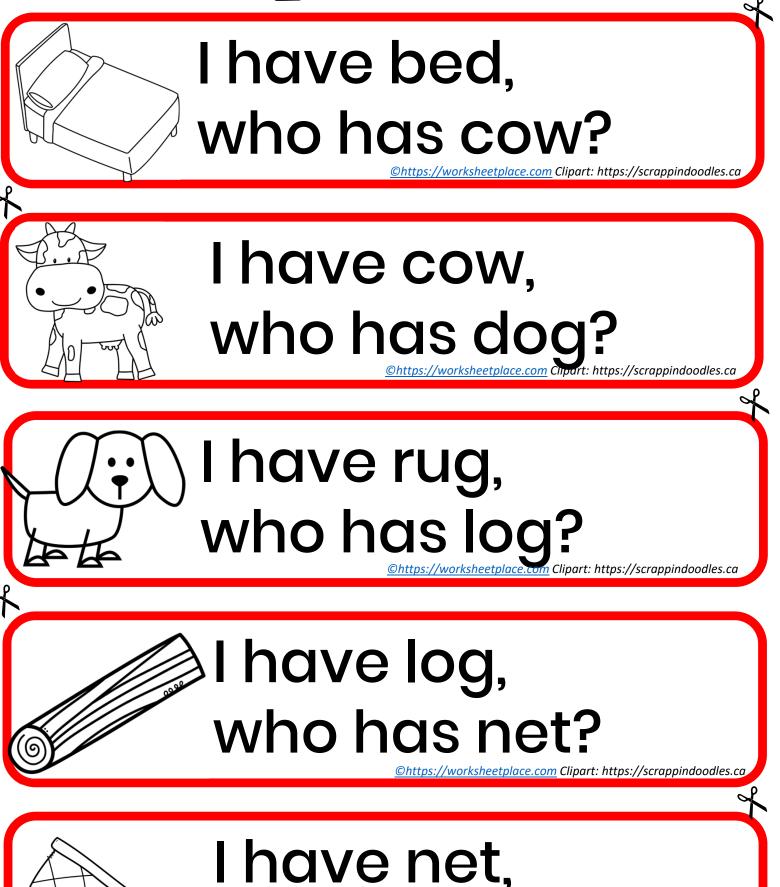
<u>©https://worksheetplace.com</u> Clipart: https://scrappindoodles.ca



I have bus, who has bed?

<u>Chttps://worksheetplace.com</u> Clipart: https://scrappindoodles.ca


Vowels: I have who has:



who has fish?

<u>©https://worksheetplace.com</u> Clipart: https://scrappindoodles.ca

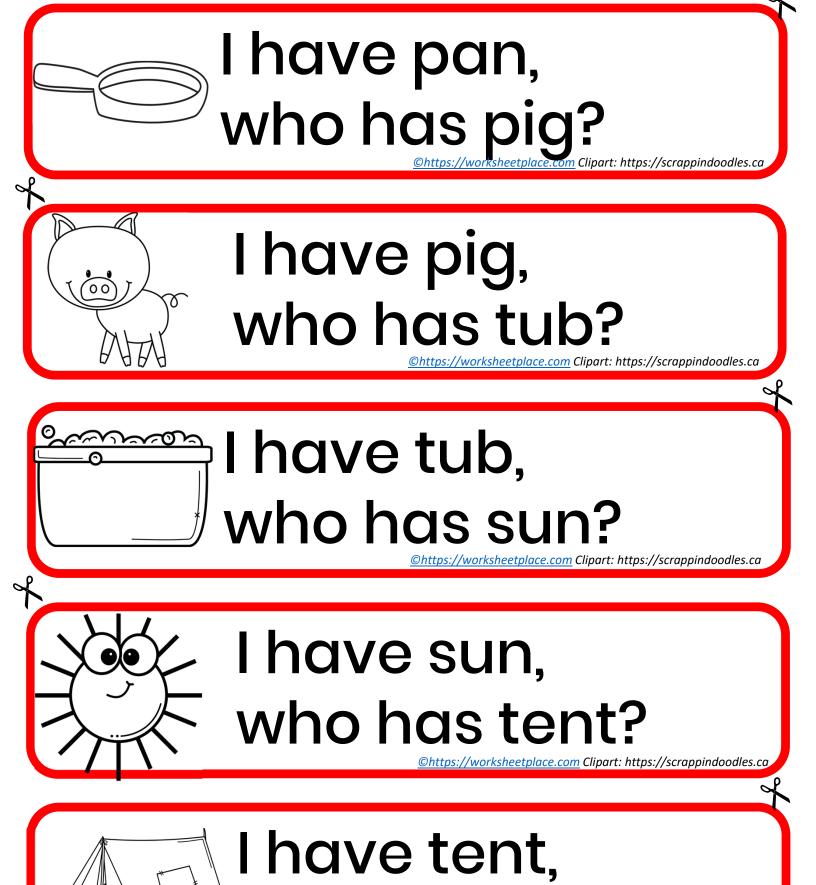
Vowels: I have who has:



who has pan?

<u>©https://worksheetplace.com</u> Clipart: https://scrappindoodles.ca





who has hat? <u>©https://worksheetplace.com</u> Clipart: https://scrappindoodles.ca